

# Series 1200, Rolled end covers "MIR"

## **Construction characteristics**

End caps	hard anodised aluminium					
Barrel	stainless steel AISI 304					
Piston rod	stainless steel					
Piston	brass (ø8-10-12) aluminium (ø16-20-25)					
Seals	Standard: NBR Oil resistant rubber, PUR Piston rod seals (HNBR or FPM seals available upon request)					
Mounting	steel painted in cataphoresis					
Forks	zinc plated steel					
Single-acting springs	C98 zinc plated steel for springs					
Cushioning length	ø <u>16</u> - <u>20</u> - <u>25</u> - <u>32</u> mm <u>15</u> - <u>18</u> - <u>18</u> - <u>18</u>					

### **Operational characteristics**

Fluid	Filtered air. No lubrication needed, if applied it shall be continuous.
Fluid	Filtered all. No iublication needed, il applied it shall be continuous.
Maximum working pressure	10 bar
Working temperature	-5°C - $+70$ °C with standard seals magnetic or non magnetic piston
	-5°C - +80°C with FPM seals magnetic piston
	-5°C - +80°C with HNBR seals magnetic piston
	-5°C - +120°C with HNBR seals non magnetic piston
	-5°C - +150°C with FPM seals non magnetic piston

Please follow the suggestions below to ensure a long life for these cylinders:

• use clean and lubricated air

• correct alignment during assembly with regard to the applied load so as to avoid radial components or bending the rod.

• avoid high speeds together with long strokes and heavy loads: this would produce kinetic energy which the cylinder cannot absorb, especially if used as a limit stop (in this case use mechanical stop device)

• evaluate the environmental characteristics of cylinder used (high temperature, hard atmosphere, dust, humidity etc.)

### Please note: air must be dried for applications with lower temperature.

Use hydraulic oils H class (ISO VG32) for correct continued lubrication. Our Technical Department will be glad to help.

# Standard strokes

Double acting version Ø8 - Ø10 : 15 - 25 - 50 - 75 - 80 - 100 mm Ø12 - Ø16 : 15 - 25 - 50 - 75 - 80 - 100 - 150 - 160 - 200 - 250 - 300 mm Ø20 - Ø25 : 15 - 25 - 50 - 75 - 80 - 100 - 150 - 160 - 200 - 250 - 300 - 320 - 350 - 400 mm Ø32 : 15 - 25 - 50 - 75 - 80 - 100 - 150 - 160 - 200 - 250 - 300 - 320 - 350 - 400 - 450 - 500 mm On request are available strokes up to: Ø8 - Ø10 : 250 mm Ø12 - Ø16 : 700 mm Ø20 - Ø32 : 1000 mm

# Single acting version

Front spring Ø8 - Ø32 : up to stroke 50 mm Rear spring Ø16 - Ø32 : up to stroke 50 mm

### Minimum and maximum springs load for single acting version

Bore	Ø8	Ø10	Ø12	Ø16	Ø20	Ø25	Ø32
Min. load (N)	2.2	2.2	4	7.5	11	16.5	23
Max. load (N)	4.2	4.2	8.7	21	22	30.7	52.5

Overall dimensions and technical information are provided solely for informative purposes and may be modified without notice

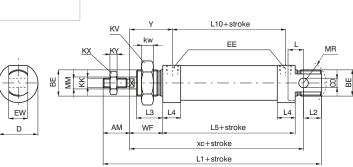


6

### Basic version

Ordering code	Description	
1280.Ø.stroke 1291.Ø.stroke 1292.Ø.stroke 12Ø.stroke.A 12Ø.stroke.M 12Ø.strokeT 12Ø.strokeV	Basic version Basic version front spring (max stroke 50 mm) Basic version rear spring from Ø16 (max stroke 50 mm) Adjustable cushioning (from Ø16) Magnetic piston Cushioning with magnetic piston (from Ø16) HNBR seals version FPM seals version	

Standard version, fully compliant with ISO standards. Can use all available mountings. For single acting type, the maximum stroke is 50 mm., after which overall dimensions increase in length to an extent not proportional to the stroke (and in any case not longer than stroke 100).

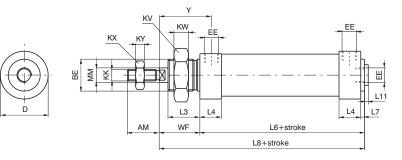


### Without rear eye version

Ordering code	Description	
1281.Ø.stroke	Without rear eye	
1293.Ø.stroke	Without rear eve front spring (max stroke 50 mm)	100 M
1294.Ø.stroke	Without rear eye rear spring from Ø16 (max stroke 50 mm)	
12Ø.stroke.A	Adjustable cushioning (from Ø16)	
12– –.Ø.stroke.M	Magnetic piston	A REAL PROPERTY AND A REAL
12Ø.stroke.A.M	Cushioning with magnetic piston (from Ø16)	ST C ST
12Ø.strokeT	HNBR seals version	1. 1.
12Ø.strokeV	FPM seals version	and and an

Overall dimensions and technical information are provided solely for informative purposes and may be modified without notice

Version derived from standard version 1260 and not included in ISO standard. Not having a rear eye it is shorter. Rear inlet connection is at 90 like the front one, in line and plugged. The considerations made for the basic type 1280 apply for all single-acting types.

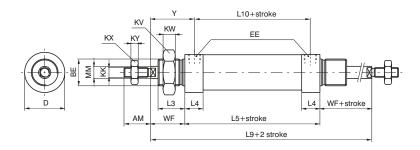


## Through rod cylinder version

Ordering code	Description	
1282.Ø.stroke 1282.Ø.stroke.M 1282.Ø.stroke.A 1282.Ø.stroke.A.M 1282.Ø.strokeT 1282.Ø.strokeV	Through rod cylinder version Magnetic piston Adjustable cushioning (from Ø16) Cushioning with magnetic piston (from Ø16) HNBR seals version FPM seals version	



This version having rods coming out from both end caps with overall dimensions, except for the rod, equal to 1280 version. This version is not suitable for Ø8 and Ø10 due to difficulty in anchoring the pistons to rods.



3