


Bus cable (Class 3.1.1.1) ● For flexing applications ● PVC outer jacket ● Shielded ● Flame retardant





REACH

RoHS

€

Bus cable (Class 3.1.1.1) ● For flexing applications ● PVC outer jacket ● Shielded ● Flame retardant

Conductor	Conductor consisting of bare copper wires (according to DIN EN 60228).	
Core insulation	According to bus specification.	
Core structure	According to bus specification.	igus 36- chainfle guarant
Core identification	According to bus specification. ► Product range table	servic calculato on 2 billi cycles p
Overall shield	Braiding made of tinned copper wires. Coverage approx. 60 % optical	
Outer jacket	Low-adhesion PVC mixture, adapted to suit the requirements in e-chains [®] . Colour: Red lilac (similar to RAL 4001), Variants ▶ Product range table Printing: black	
	"00000 m"* igus chainflex CF888①② E310776 cяUus AWM	
	Style ③ VW-1 AWM I/II A/B 60°C ④V FT1 EAC/CTP CE⑤	,
	Style ③ VW-1 AWM I/II A/B 60°C ④V FT1 EAC/CTP CE⑤ RoHS-II conform www.igus.de +++ chainflex cable works +++	

Double strokes	1 million	3 million	5 million
Temperature, from/to [°C]	R min. [factor x d]	R min. [factor x d]	R min. [factor x d]
+5/+15	17.5	18.5	19.5
+15/+60	15	16	17
+60/+70	17.5	18.5	19.5

Minimum guaranteed service life of the cable under the specified conditions.

The installation of the cable is recommended within the middle temperature range.

chainflex[®] CF888.045

igus



NFPA

REACH

RoHS

CE

Bus cable (Class 3.1.1.1) ● For flexing applications ● PVC outer jacket ● Shielded ● Flame retardant

Properties and appr	ovals	
Flame retardant	According to IEC 60332-1-2, FT1, VW-1	Guarantee Igus chainflex
Silicone-free	Free from silicone which can affect paint adhesion (following PV 3.10.7 – status 1992)	poppo month guarantee aaaaaaaaaaaaaa
UL verified	Certificate No. B129699: "igus 36-month chainflex cable guarantee and service life calculator based on 2 billion test cycles per year"	igus 36-month chainflex cable guarantee and
UL/CSA AWM	See table UL/CSA AWM for details	service life calculator based on 2 billion test cycles per year
NFPA NFPA	Following NFPA 79-2018, chapter 12.9	K ata
	Certificate No. RU C-DE.ME77.B.00295/19 (TR ZU)	
REACH	In accordance with regulation (EC) No. 1907/2006 (REACH)	
RoHS Lead-free	Following 2011/65/EC (RoHS-II/RoHS-III)	CRUUS
	Following 2014/35/EU	

Properties and approvals

UL/CSA AWM Details

Part No.	UL style core insultation	UL style outer jacket	UL Voltage Rating V	UL Temperature Rating °C
CF888.001	1589	2560	30	60
CF888.021	10578	20601	300	80
CF888.045	11602	20601	300	80
CF888.060	11602	20601	300	80

chainflex[®] CF888.045

igus°

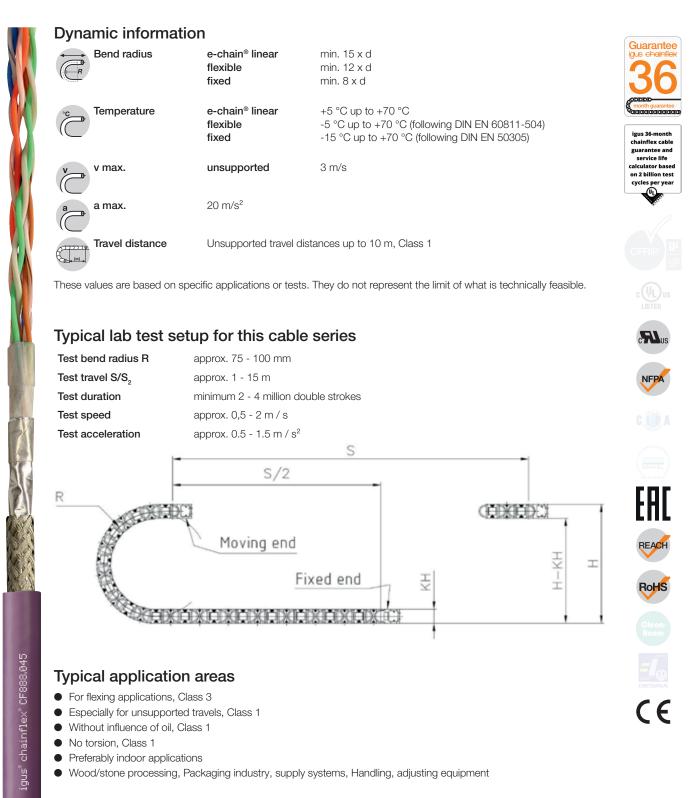
These values are based on specific applications or tests. They do not represent the limit of what is technically feasible.

09/2020

© igus[®] GmbH. Subject to misprints and errors. Technical modifications are possible at any time. Maybe older batches do not have all or other features. Please refer regarding the availability of the items especially the information in the latest chainflex[®] catalogue.



Bus cable (Class 3.1.1.1) ● For flexing applications ● PVC outer jacket ● Shielded ● Flame retardant



Example image

Data sheet chainflex® CF888



NFPA

EAC

REACH

RoHS

(E

Bus cable (Class 3.1.1.1) • For flexing applications • PVC outer jacket • Shielded • Flame retardant

Part No.		Number of cores and conductor nominal cross section [mm ²]	Outer diameter (d) max. [mm]	Copper index [kg/km]	Weight [kg/km]	
Profibus (1x2x0,64	mm)					Paaa
CF888.001	 • • • • • •	(2x0.25)C	8.0	18	59	igus chain
CAN-Bus						guara ser calcul
CF888.021		(2x0.5)C	8.5	24	73	on 2 b cycle
Ethernet/CAT5e						
CF888.045		(4x(2x0.14))C	7.0	25	62	
Profinet						
CF888.060 ^{2) 13)}	COBOU*	(4x0.34)C	7.0	25	59	

¹³⁾ Colour outer jacket: Yellow-green (RAL 6018)

G = with green-yellow earth core

x = without earth core

Note: The given outer diameters are maximum values and may tend toward lower tolerance limits.

igus chainflex CF888.045



Bus cable (Class 3.1.1.1) ● For flexing applications ● PVC outer jacket ● Shielded ● Flame retardant



Data sheet chainflex® CF888



Guarantee

chainflex cable guarantee and service life calculator based on 2 billion test cycles per year

FAUs

NFP

EAC

REACH

RoHS

Bus cable (Class 3.1.1.1) • For flexing applications • PVC outer jacket • Shielded • Flame retardant



Profibus

CF888.001

Electrical information

(Cable structure please see previous page)

Part No.	CF888.001
Nominal voltage	50 V 30 V (following UL)
Testing voltage (following DIN EN 50289-1-3)	500 V
Characteristic wave impedance (following DIN EN 50289-1-11)	150 ± 15 Ω (at 3-16 MHz)

Line attenuation approx. [dB/100m]

Part No.	9.6	38.4	4	16
	kHz	kHz	MHz	MHz
CF888.001	0.3	0.4	2.5	5.2

Conductor nominal	Maximum conductor resistance at 20 °C	Maximum current rating at 30 °C
cross section	(following DIN EN 50289-1-2)	(following DIN VDE 0298-4)
[mm ²]	[Ω/km]	[A]
0.25	88	5

The final maximum current rating depends among other things on the ambient conditions, the type of the installation and the number of loaded cores.

09/2020

© igus® GmbH. Subject to misprints and errors. Technical modifications are possible at any time. Maybe older batches do not have all or 7/13 other features. Please refer regarding the availability of the items especially the information in the latest chainflex® catalogue.



Bus cable (Class 3.1.1.1) ● For flexing applications ● PVC outer jacket ● Shielded ● Flame retardant





Bus cable (Class 3.1.1.1) ● For flexing applications ● PVC outer jacket ● Shielded ● Flame retardant

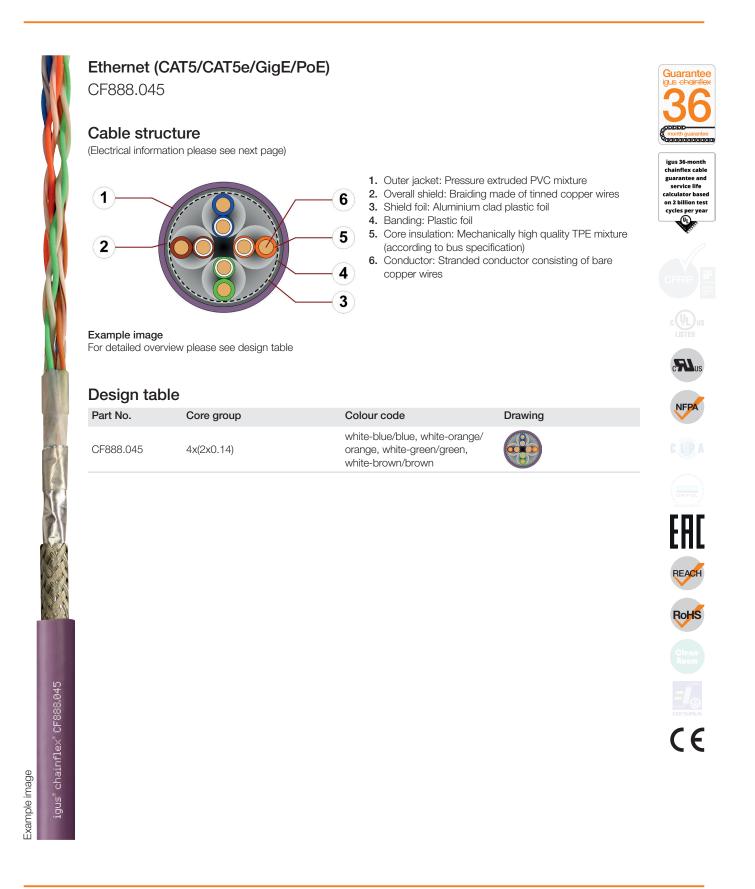


Example image

igus



Bus cable (Class 3.1.1.1) ● For flexing applications ● PVC outer jacket ● Shielded ● Flame retardant





Guarantee

igus 36-month chainflex cable guarantee and service life calculator based on 2 billion test cycles per year

FAUs

NFP

EAI

REACH

RoHS

CE

Bus cable (Class 3.1.1.1) ● For flexing applications ● PVC outer jacket ● Shielded ● Flame retardant



Ethernet (CAT5/CAT5e/GigE/PoE)

CF888.045

Electrical information

(Cable structure please see previous page)

Part No.	CF888.045	
Nominal voltage	50 V 300 V (following UL)	
Testing voltage (following DIN EN 50289-1-3)	500 V	
Characteristic wave impedance (following DIN EN 50289-1-11)	100 ± 25 Ω	
Operating capacity	47 pF/m	
Nominal Velocity of Propagation (NVP)	67 %	

Line attenuation approx. [dB/100m]

Part No.	1	4	10	16	20	31.25	62.5	100
	MHz	MHz	MHz	MHz	MHz	MHz	MHz	MHz
CF888.045	3.2	6.0	9.5	12.1	13.6	17.1	14.8	32.0

Conductor nominal	Maximum conductor resistance at 20 °C	Maximum current rating at 30 °C	
cross section	(following DIN EN 50289-1-2)	(following DIN VDE 0298-4)	
[mm ²]	[Ω/km]	[A]	
0.14	145	2.5	

The final maximum current rating depends among other things on the ambient conditions, the type of the installation and the number of loaded cores.



Bus cable (Class 3.1.1.1) ● For flexing applications ● PVC outer jacket ● Shielded ● Flame retardant



Data sheet chainflex® CF888



Guarantee

igus 36-month chainflex cable guarantee and service life calculator based on 2 billion test cycles per year

Bus cable (Class 3.1.1.1) • For flexing applications • PVC outer jacket • Shielded • Flame retardant



Profinet (Type C) CF888.060

Electrical information

(Cable structure please see previous page)

Part No.	CF888.060
Nominal voltage	50 V 300 V (following UL)
Testing voltage (following DIN EN 50289-1-3)	500 V
Characteristic wave impedance (following DIN EN 50289-1-11)	100 ± 15 Ω
Operating capacity	53 pF/m
Nominal Velocity of Propagation (NVP)	67 %

Line attenuation approx. [dB/100m]

Part No.	1	4	10	16	20	31.25	62.5	100
	MHz	MHz	MHz	MHz	MHz	MHz	MHz	MHz
CF888.060	3.2	6.0	9.5	12.1	13.6	17.1	14.8	32.0

Conductor nominal	Maximum conductor resistance at 20 °C	Maximum current rating at 30 °C
cross section	(following DIN EN 50289-1-2)	(following DIN VDE 0298-4)
[mm ²]	[Ω/km]	[A]
0.34	59	7

The final maximum current rating depends among other things on the ambient conditions, the type of the installation and the number of loaded cores.