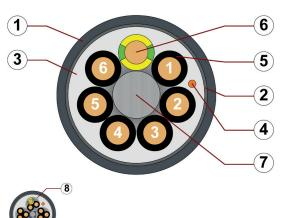
chainflex® CF10.UL



Control cable (Class 6.6.4.1) ● For extremely heavy duty applications ● TPE outer jacket Shielded ● Oil and bio-oil resistant ● Flame retardant ● PVC-free ● Low-temperatureflexible • Hydrolysis and microbe-resistant



- 1. Outer jacket: Pressure extruded, flame-retardant TPE
- 2. Overall shield: Extremely bending-resistant braiding made of tinned copper wires
- 3. Inner jacket: Pressure extruded, gusset-filling TPE mixture
- 4. CFRIP: Tear strip for faster cable stripping
- 5. Core insulation: Mechanically high-quality TPE mixture
- 6. Conductor: Stranded conductor in especially bendresistant version consisting of bare copper wires
- 7. Strain relief: Tensile stress-resistant centre element
- 8. 12 cores or more: Bundles with optimised pitch length and pitch direction
































Example image

For detailed overview please see design table

Cable structure



Conductor

Stranded conductor in especially bending-resistant version consisting of bare copper wires (following DIN EN 60228).



Core insulation

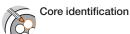
Mechanically high-quality TPE mixture.



Core structure

Number of cores < 12: Cores wound in a layer with short pitch length. Number of cores ≥ 12: Cores wound in bundles which are then wound around a high

tensile strength centre element, all with optimised short pitch lengths and directions. Especially low-torsion structure.



Cores < 0.75 mm²: Colour code in accordance with DIN 47100. Cores ≥ 0.75 mm²: Black cores with white numbers, one green-yellow core.

TPE mixture adapted to suit the requirements in e-chains®.



Inner jacket



Overall shield Extremely bending-resistant braiding made of tinned copper wires. Coverage approx. 70 % linear, approx. 90 % optical

Outer jacket

Low-adhesion, extremely abrasion-resistant and highly flexible TPE mixture, adapted to suit the requirements in e-chains®.

Colour: Slate grey (similar to RAL 7015)

Printing: white

Strip cables faster: a tear strip is moulded into the inner jacket Video ▶ www.igus.eu/CFRIP

CFRIP®

"00000 m"** igus chainflex CF10.UL.--.--① ------② 300/500V E310776

cЯUus AWM Style -----③ VW-1 AWM I/II A/B 90°C ---V④ FT-1 DNV-GL TAE00003X2

EAC/CTP CE RoHS-II conform www.igus.de +++ chainflex cable works +++

* Length printing: Not calibrated. Only intended as an orientation aid. ① / ② Cable identification according to Part No. (see technical table).

③ / ④ Printing of the UL Style / Voltage (see certifications for details).

Example: ... chainflex ... CF10.UL.02.04 ... (4x0.25)C ... 300 V/500 V ...

chainflex® CF10.UL



Control cable (Class 6.6.4.1) ● For extremely heavy duty applications ● TPE outer jacket ● Shielded ● Oil and bio-oil resistant ● Flame retardant ● PVC-free ● Low-temperature-flexible ● Hydrolysis and microbe-resistant

Dynamic information

a max.





v max. unsupported 10 m/s gliding 6 m/s

100 m/s²

Travel distance Unsupported travel distances and up to 400 m for gliding applications, Class 6

These values are based on specific applications or tests. They do not represent the limit of what is technically feasible.

Guaranteed service life according to guarantee conditions

Double strokes	5 million	7.5 million	10 million
Temperature, from/to [°C]	R min. [factor x d]	R min. [factor x d]	R min. [factor x d]
-35/-25	6.8	7.5	8.5
-25/+90	5	6	7
+90/+100	6.8	7.5	8.5

Minimum guaranteed service life of the cable under the specified conditions. The installation of the cable is recommended within the middle temperature range.

Electrical information

Nominal voltage
300/500 V (following DIN VDE 0298-3)
Cores < 0.5 mm²: 300 V (following UL)
Cores ≥ 0.5 mm²: 1000 V (following UL)

Testing voltage 2000 V (following DIN EN 50395)



Guarantee





























10/2021

chainflex® CF10.UL



Control cable (Class 6.6.4.1) ● For extremely heavy duty applications ● TPE outer jacket ● Shielded ● Oil and bio-oil resistant ● Flame retardant ● PVC-free ● Low-temperature-flexible ● Hydrolysis and microbe-resistant

Properties and approvals

-UV-

UV resistance High



Oil resistance Oil-resistant (following DIN EN 60811-404), bio-oil-resistant (following VDMA 24568

with Plantocut 8 S-MB tested by DEA), Class 4

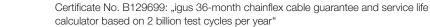


Flame retardant According to IEC 60332-1-2, FT1, VW-1



UL verified

Silicone-free Free from silicone which can affect paint adhesion (following PV 3.10.7 – status 1992)





UL/CSA AWM See data sheet for details ▶ www.igus.eu/CF10.UL





Tollowing NITA 70 2010, Ghapter 12.5



DNV-GL Type approval certificate No. TAE00003X2



EAC Certificate No. RU C-DE.ME77.B.00300/19 (TR ZU)



REACH In accordance with regulation (EC) No. 1907/2006 (REACH)



Lead-free Following 2011/65/EC (RoHS-II/RoHS-III)

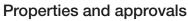


Cleanroom According to ISO Class 1. The outer jacket material of this series complies with CF34.

UL.25.04.D - tested by IPA according to standard DIN EN ISO 14644-1



Following 2014/35/EU



UL/CSA AWM Details

Conductor nominal cross section [mm²]	Number of cores	UL style core insultation	UL style outer jacket	UL Voltage Rating [V]	UL Temperature Rating [°C]
0.25	4-25	10479	21529	300	90
0.5	4-25	10258	21387	1000	90
0.75	4-25	10258	21387	1000	90
1	2-25	10258	21387	1000	90
1.5	4-18	10258	21387	1000	90
2.5	4-12	10258	21387	1000	90
4	4	10258	21387	1000	90





























chainflex® CF10.UL



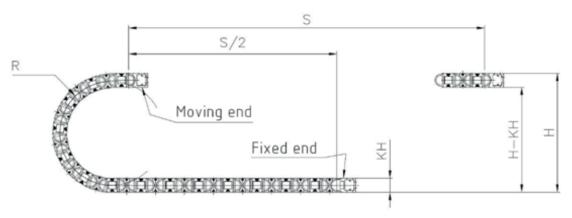
Control cable (Class 6.6.4.1) ● For extremely heavy duty applications ● TPE outer jacket ● Shielded ● Oil and bio-oil resistant ● Flame retardant ● PVC-free ● Low-temperature-flexible ● Hydrolysis and microbe-resistant

Typical lab test setup for this cable series

Test bend radius R approx. 32 - 100 mm
Test travel S approx. 1 - 15 m

Test duration minimum 2 - 4 million double strokes

Test speed approx. 0.5 - 2 m/sTest acceleration approx. $0.5 - 1.5 \text{ m/s}^2$































Typical application areas

- For heaviest duty applications, Class 6
- $\bullet\,$ Unsupported travel distances and up to 400 m and more for gliding applications, Class 6
- Almost unlimited resistance to oil, also with bio-oils, Class 4
- No torsion, Class 1
- Indoor and outdoor applications, UV-resistant
- Storage and retrieval units for high-bay warehouses, Machining units/machine tools, quick handling, Clean room, semiconductor insertion, Ship to shore, outdoor cranes, low temperature applications

chainflex® CF10.UL



Control cable (Class 6.6.4.1) ● For extremely heavy duty applications ● TPE outer jacket ● Shielded ● Oil and bio-oil resistant ● Flame retardant ● PVC-free ● Low-temperature-flexible ● Hydrolysis and microbe-resistant

Technical tables:

Mechanical information

Part No.	Number of cores and conductor	Outer diameter (d) max.	Copper	Weight
	nominal cross section	Caron diameter (a) man	index	
	[mm²]	[mm]	[kg/km]	[kg/km]
CF10.UL.02.04	(4x0.25)C	7.0	26	67
CF10.UL.02.08	(8x0.25)C	9.0	39	102
CF10.UL.02.12	(12x0.25)C	10.5	66	155
CF10.UL.02.25	(25x0.25)C	13.0	112	252
CF10.UL.05.04	(4x0.5)C	8.5	39	96
CF10.UL.05.05	(5x0.5)C	9.0	45	109
CF10.UL.05.12	(12x0.5)C	13.0	110	254
CF10.UL.05.25	(25x0.5)C	16.5	191	396
CF10.UL.07.04	(4G0.75)C	9.0	51	119
CF10.UL.07.05	(5G0.75)C	10.0	71	149
CF10.UL.07.07	(7G0.75)C	11.0	94	194
CF10.UL.07.12	(12G0.75)C	14.5	148	324
CF10.UL.07.20	(20G0.75)C	17.0	220	467
CF10.UL.07.25	(25G0.75)C	19.5	288	593
CF10.UL.10.02	(2x1.0)C	8.5	40	102
CF10.UL.10.03	(3G1.0)C	9.0	50	117
CF10.UL.10.04	(4G1.0)C	10.0	74	151
CF10.UL.10.05	(5G1.0)C	10.5	87	174
CF10.UL.10.07	(7G1.0)C	12.0	110	189
CF10.UL.10.18 11)	(18G1.0)C	19.0	283	554
CF10.UL.10.25 11)	(25G1.0)C	21.5	365	737
CF10.UL.15.04	(4G1.5)C	10.5	98	186
CF10.UL.15.05	(5G1.5)C	11.5	116	214
CF10.UL.15.07 17)	(7G1.5)C	13.0	154	278
CF10.UL.15.12	(12G1.5)C	17.5	251	497
CF10.UL.15.18	(18G1.5)C	21.5	387	732
CF10.UL.25.04	(4G2.5)C	12.0	145	258
CF10.UL.25.07 ¹⁷⁾	(7G2.5)C	15.0	234	423
CF10.UL.25.12	(12G2.5)C	21.5	417	796
CF10.UL.40.04	(4G4.0)C	13.5	213	362





























Note: The given outer diameters are maximum values and may tend toward lower tolerance limits.

 $\mathbf{G} = \mathbf{with}$ green-yellow earth core $\mathbf{x} = \mathbf{without}$ earth core

CF18,UL

¹¹⁾ Phase-out model

¹⁷⁾ When using the cables with ",7G1.5mm²" and ",G2.5mm²" minimum bend radius must be 17.5xd with gliding travel distance \geq 5m.

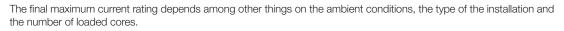
chainflex® CF10.UL



Control cable (Class 6.6.4.1) ● For extremely heavy duty applications ● TPE outer jacket Shielded ● Oil and bio-oil resistant ● Flame retardant ● PVC-free ● Low-temperatureflexible • Hydrolysis and microbe-resistant

Electrical information

Conductor nominal cross section	Maximum conductor resistance at 20 °C (following DIN EN 50289-1-2)	Max. current rating at 30 °C
[mm ²]	[Ω/km]	[A]
0.25	79	5
0.5	39	10
0.75	26	14
1	19.5	17
1.5	13.3	21
2.5	8	30
4	4.95	41

































chainflex® CF10.UL



Control cable (Class 6.6.4.1) ● For extremely heavy duty applications ● TPE outer jacket ● Shielded ● Oil and bio-oil resistant ● Flame retardant ● PVC-free ● Low-temperature-flexible ● Hydrolysis and microbe-resistant

Design tabl					
Part No.	Number of cores	Core design	Part No.	Number of cores	Core design
CF10.UL.XX.02	2		CF10.UL.XX.08	8	
CF10.UL.XX.03	3		CF10.UL.XX.12	4x3	30-30-
CF10.UL.XX.04	4		CF10.UL.XX.18	6x3	
CF10.UL.XX.05	5		CF10.UL.XX.20	5x4	
CF10.UL.XX.07	7		CF10.UL.XX.25	5x5	

chainflex® CF10.UL



Control cable (Class 6.6.4.1) ● For extremely heavy duty applications ● TPE outer jacket ● Shielded ● Oil and bio-oil resistant ● Flame retardant ● PVC-free ● Low-temperature-flexible ● Hydrolysis and microbe-resistant

Colour code in accordance with DIN 47100.

Colour co	de in accordan
Conductor no.	Colours according to DIN ISO 47100
1	white
2	brown
3	green
4	yellow
5	grey
6	pink
7	blue
8	red
9	black
10	violet
11	grey-pink
12	red-blue
13	white-green
14	brown-green
15	white-yellow
16	brown-yellow
17	white-grey
18	brown-grey
19	white-pink
20	white-brown
21	white-blue

Conductor no.	Colours according to DIN ISO 47100
22	brown-blue
23	white-red
24	brown-red
25	white-black
26	brown-black
27	grey-green
28	yellow-grey
29	pink-green
30	yellow-pink
31	green-blue
32	yellow-blue
33	green-red
34	yellow-red
35	green-black
36	yellow-black
37	grey-blue
38	pink-blue
39	grey-red
40	pink-red
41	grey-black
42	pink-black

Conductor no.	Colours according to DIN ISO 47100
43	blue-black
44	red-black
45	white-brown-black
46	yellow-green-black
47	grey-pink-black
48	red-blue-black
49	white-green-black
50	brown-green-black
51	white-yellow-black
52	yellow-brown-black
53	white-grey-black
54	grey-brown-black
55	white-pink-black
56	pink-brown-black
57	white-blue-black
58	brown-blue-black
59	white-red-black
60	brown-red-black
61	black-white



























